PrologisSeneca Park









OVERVIEW



PROPERTY HIGHLIGHTS

- Total Park: 1.5 Million Square Feet
- Current Construction: 380,990 SF
- Delivery Q4 2023
- State-of-the-art design located in an established Class "A" Industrial Park
- 1 mile west of I-95
- Convenient transportation access via I-95, I-595, Florida Turnpike and I-75
- Excellent location to service Broward and Dade Counties
- Build-to-suit opportunities
- Fully secured
- All have the advantage of fast, cost-effective forklift and racking sourcing through Prologis Essentials
- Area tenants include: Coca-Cola, Entenmann's, Safelite AutoGlass, The Chef's Warehouse, ABC Supply Company, Feeding South Florida, Colony, Canteen, TBN, Robot Studios and Ecommerce tenants



BUILDING HIGHLIGHTS

- Two new construction buildings:
 - **Building 1000 :** 30,000 190,494 SF
 - **Building 1100 :** 30,000 190,494 SF
- 30,000 380,988 SF Available
- Build-to-spec office
- 54' x 51' typical column spacing
- 32' clear ceiling height

- LED lighting
- 62 dock high doors per building
- 180' truck court
- 166 parking spaces per building
- Estimated completion date of Q4 2023

PROLOGIS SENECA PARK SITE MAP




Map No.	Building Number	Property Address	Туре	City	Available SF	Total SF
01	1100	2300 Commerce Center Way (Under Construction) Pembroke Park, FL 33025	Warehouse	Pembroke Park	190,494	190,494
02	1000	2400 Commerce Center Way (Under Construction) Pembroke Park, FL 33025	Warehouse	Pembroke Park	190,494	190,494



BUILDING 1100







BUILDING 1100

Prologis Seneca Park 1100 2300 Commerce Center Way Pembroke Park, FL 33025

AVAILABLE:

30,000 - 190,484 SF

- Building Size: 190,484 SF
- Build-to-spec office
- 54' x 51' typical column spacing
- 32' clear ceiling height
- LED lighting
- 62 dock high doors per building
- 180' truck court
- 166 parking spaces per building
- Estimated completion date of Q4 2023

HOME

OVERVIEW

1


BUILDINGS

ACCESS MAPS1 2 3

BUILDING 1000







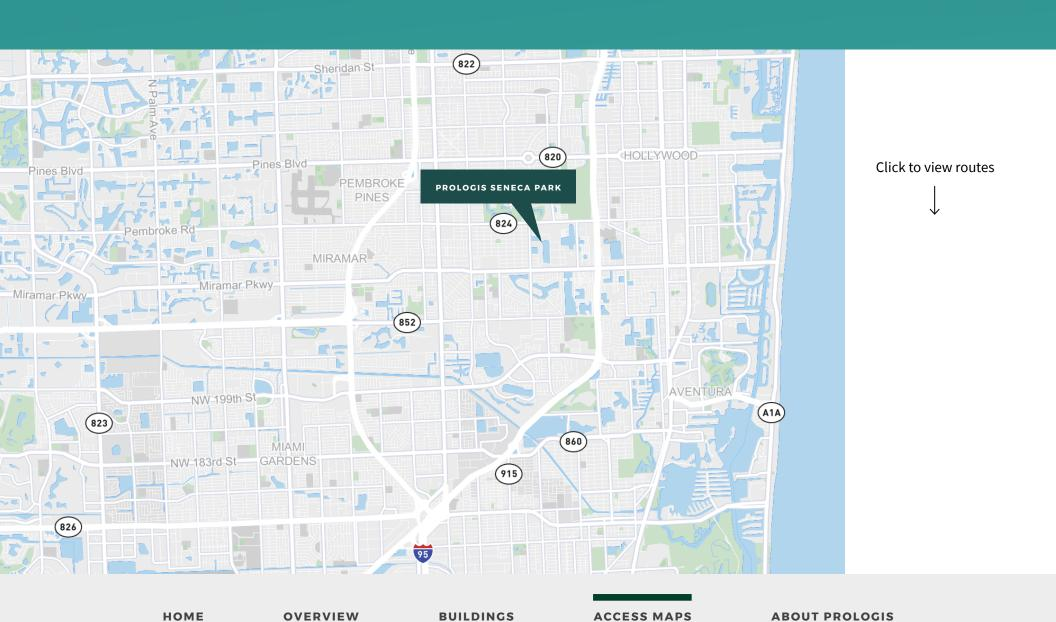
BUILDING 1000

Prologis Seneca Park 1000 2400 Commerce Center Way Pembroke Park, FL 33025

AVAILABLE: 30,000 - 190,484 SF

- Building Size: 190,484 SF
- Build-to-spec office
- 54' x 51' typical column spacing
- 32' clear ceiling height
- LED lighting
- 62 dock high doors per building
- 180' truck court
- 166 parking spaces per building
- Estimated completion date of Q4 2023

LOCAL ACCESS MAP



1 2 3

DRIVE TIME & POPULATION MAP



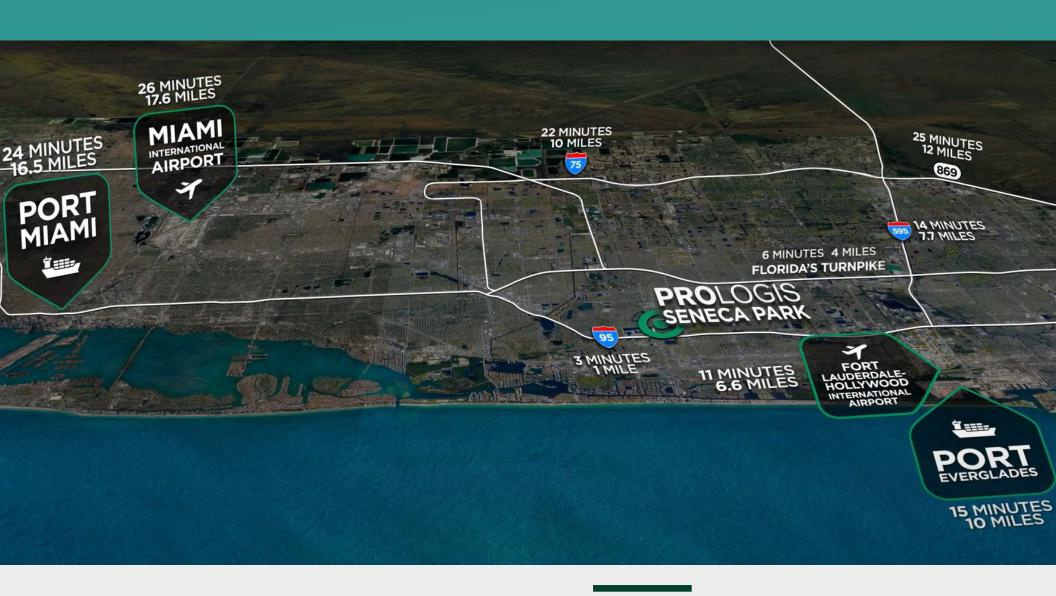
HOME

OVERVIEW

BUILDINGS

ACCESS MAPS

SOUTH FLORIDA ACCESS MAP



HOME

OVERVIEW

BUILDINGS
1 2

ACCESS MAPS
1 2 3



ABOUT PROLOGIS

Prologis, Inc. (NYSE: PLD), is the global leader in logistics real estate with a focus on high-barrier, high growth markets. As of June 30, 2021, the company owned or had investments in, on a wholly owned basis or through co-investment ventures, properties and development projects expected to total approximately 995 million square feet (92 million square meters) in 19 countries. Prologis leases modern logistics facilities to a diverse base of approximately 5,500 customers principally across two major categories: business-to-business and retail/online fulfillment.

Prologis is both a speculative and build-to-suit developer. The company's modern projects are designed to be sustainable including energy efficient LED lighting and solar powered facilities. The REIT also grows its portfolio through the acquisition of the industrial portfolios of smaller companies. Prologis offers rooftop advertising to its customers, as well as in-house property management. The REIT serves markets in the Americas, Asia, and Europe, with Amazon, Home Depot, FedEx, and UPS among its top customers.

CONTACT

Tom O'Loughlin

Executive Vice President +1 954 356 0468 tom.oloughlin@cbre.com

Larry Genet

Executive Vice President +1 786 496 0440 larry.genet@cbre.com

Jonathan Guffey

jguffey@prologis.com T +1 954 316 1762 M +1 954 224 0054







HOME

OVERVIEW

BUILDINGS

ACCESS MAPS